









## ENGLISH

#### ACTIVITY 1-

"A Good movie makes the audience feel like they've journeyed with the characters."



WHAT HAPPENS IN THE MOVIE-





- (A) Watch any one MOVIE based on moral values and write what you have learnt from it in your own words.
- (B) **MOVIE REVIEW (Digital)** using the following format in MS WORD.

CHARACTERS	THE STORY	SETTINGS
NAME AND DESCRIBE	TITLE	WHERE AND WHEN

 FLIP THE ENDING

 (FORMATTING- FONT- NEW TIMES OF ROMAN, Font size -12)

 Suggested movies 

 1) Charlie and the Chocolate Factory.
 2) Frozen I and II

 3) Ice age 4
 4) Despicable Me
 5) Peter Rabbit

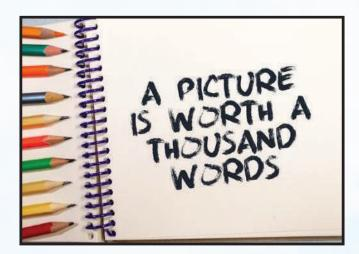




### ACTIVITY 2-

Click photographs and take print outs of some beautiful moments with your family and write an interesting QUOTE or CAPTION for the moments. For example- Picture of playing scrabble with your family with caption- "TIME SPEND WITH FAMILY IS WORTH EVERY SECOND".

Use your creativity to prepare a colourful and unique captions using A3 ivory sheet.



ACTIVITY 3-Rightly said-" BOOKS ARE A UNIQUELY PORTABLE MAGIC."

Reading books is a great way to escape reality, expand your knowledge and enhance your mental well being.

#### Read the book - 'Tales from Panchatantra' or any book of your choice.

- (A) Design a book cover depicting an important scene of the book.
- (B) Name of the favourite character of the story and its character sketch.









	hobbies and things that you enjoy. ITTUDE JOURNAL. Write down three things that you a	re
eful for everyday	. Congratulate yourself and others on having a MEGA I	DAY.
Spend more	e of your time with your family and friends.	
It's a perfect	time to enhance your vocabulary and reading skills. Read	t
e purposeful boo	oks and learn new words.	
LET'S HA	VE SOME FUN AND JUMP AROUND.	
	Date:	
	alleste	
	Daily Gratitudes	
	Daily Gratitudes	
	Today I'm grateful for:	
	+	
	1	
	·	
	Positive affirmations:	
	7 am	
	1 am	
	7 am 7 am	
	Something 1°m proud of:	
	more of this: a happy doodle:	
	My favorite moment of the day:	







#### 🌟 Welcome to Our Summer STEM Adventure! 🌟

#### Dear Young Scientists,

This summer, we're diving into the exciting world of STEM—Science, Technology, Engineering, and Mathematics! Get ready to explore, experiment, and discover how the world around us works.

#### 1.What is STEM?

STEM is all about asking questions, solving problems, and using creativity to understand and improve our world. Whether it's building a bridge, launching a rocket, or growing plants, STEM helps us learn by doing!

Watch these videos as reference and choose any one project and get started!!

https://www.youtube.com/watch?v=WpLFC\_SOpXs

https://www.youtube.com/watch?v=5kLr1sE4t\_c

https://www.youtube.com/shorts/6VfA2IKd\_RI

https://www.youtube.com/watch?v=6qV6CrHNhak

#### 2. Know your country

Creating a collage that celebrates the rich diversity of India is a fantastic way to showcase the country's multifaceted culture.

Create a collage of A3 sheet showing comparison between clothing of different parts of India like Kashmir, Himachal Pradesh, Kerala, Goa, Gujrat, Rajasthan and Assam.

You can either draw and colour the picture or take out coloured printouts and paste on A3 sheet beautifully, also paste a cloud cut out mentioning the name of the clothing.





## MATHEMATICS

#### **General Instructions:**

PART A is the project.

PART B is the revision sheet, which is the recapitulation of the work

which has been done so far.

Take print print out of revision worksheet and word problems should also be done in A4 sheets.

Attempt all the questions.

#### PART A – FAMILY HANDPRINTS

1. Trace the right hand of your family members with a pencil on colourful sheets and cut it out.

2. Write down the names of the family members on the thumb. Measure the length and width of the hand with a measuring scale and note it down on the backside of the sheet.

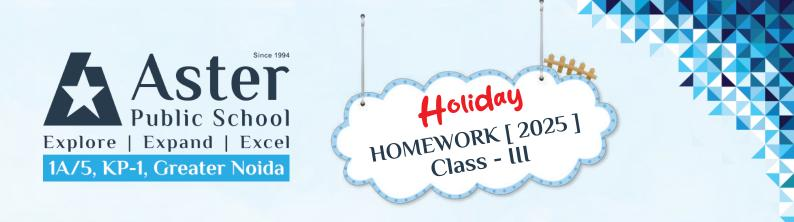
3. Place the hand cut-outs in ascending order and paste them as shown in the image given below

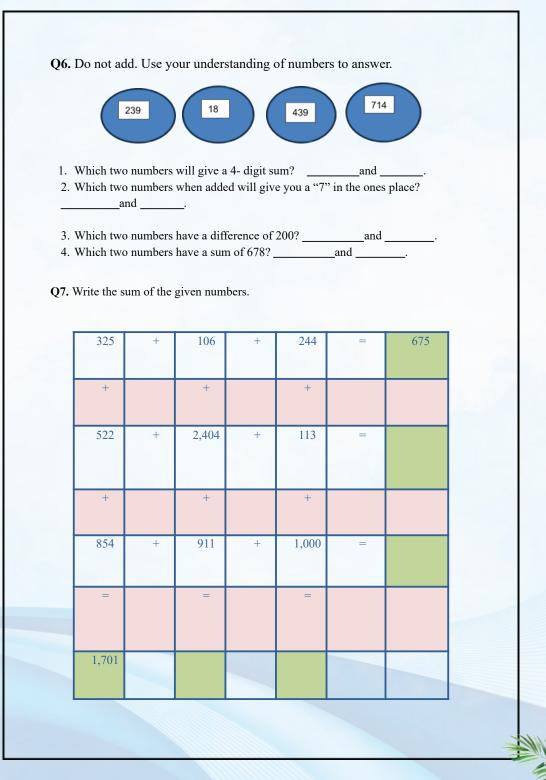




		PART B- WOR	KSHEET	
- 1	e Choice Que			
	-		e 6 <sup>th</sup> number in Descend	ling order?
	· · · · · ·	5673 c) 567	2 d) 5671 k to make the number s	antanaa aarraat?
			ik to make the number s	sentence correct?
	>		1) (0	
	b) 70		d) 60 ber at hundreds place is-	
c. 3		c) 4	d) 8	
	-)-	-, -		
V. What is th	e sum of the	first five even numbe	ers?	
d.	32	b) 20	c) 30	d) 28
Q2. Arran	ige in ascene	ling order.		
a. 5108	5563 52	01 5749		
b. 7270	4983 680	00 2198		
<b>O3.</b> Arrang	ge in descend	ling order.		
	8320 553 6301 650			
-	in the blank		<b>N</b>	
		+ 1740 + 200 = 80 tens	)	
			dreds <u>tens</u> one	s
d. Sum c	of two number	rs is 500. If one num	ber is 300, the other nu	mber is
Q5. Sta	te True or Fa	alse		
a The o	m of the dig	ts in the tens and the	ousands place of the nur	nber
	is 10.	ts in the tens and the	usanus place of the flui	noei
		6 is a 4-digit number		
	+ 5120 > 5120	-		

Holiday HOMEWORK [ 2025 ] Class - III

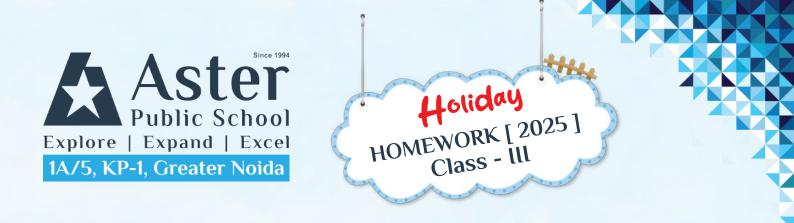


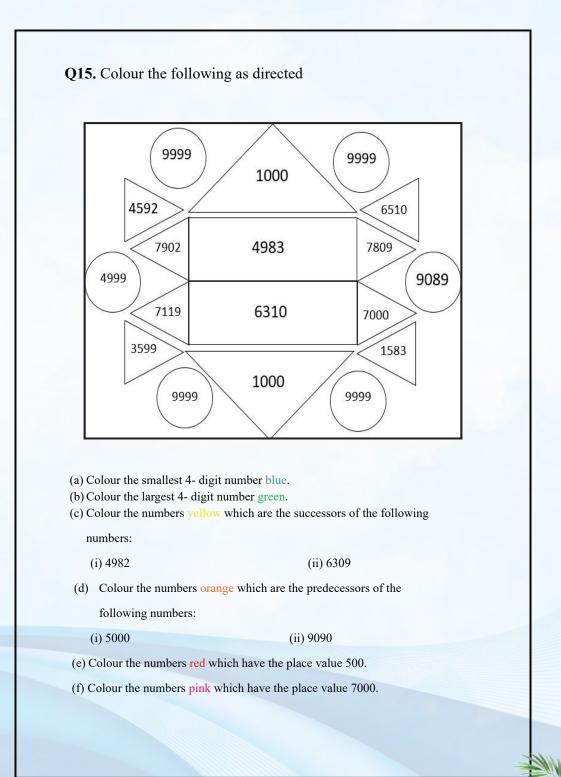






Q8.Use the given digits to make the smallest and the great	est 4-digit
numbers.	
(a) 2, 9, 8, 4	
(b) 1, 0, 9, 5	
(c) 3, 6, 5, 8	
(d) 7, 4, 6, 5	
Q9. Fill in the blanks	
a) <b>XXIV</b> is equal to the number	
b) The Roman numeral IX represents the number	-
c) The Roman numeral XVII represents the number	
d) The Roman numeral for <b>27</b> is	
e) The Roman numeral for <b>19</b> is	
f) The Roman numeral for <b>23</b> is	
Q10. Write in columns and add.	
a. 2306+4598 b.4008+7991 c. 5020+2015	
Q11.In a school library, there are 5,365 books for the primary sect the senior section. How many books are there in total in the library	
<b>Q12.</b> Mr. Sharma bought 2,936 pencils, 2,368 erasers, and 3,000 nd Calculate the total number of stationery items he bought.	otebooks for his shop.
<b>Q13.</b> An international conference was held in three cities. In City A attended. City B hosted 4,158 delegates, and City C had 2,975 dele delegates attended the conference in total?	
Q14.In a magic square, each row, column and diagonal add up to the sa in the missing numbers.	me total. Fill
The sum is 60.	
21 23	
17 19	
	3









# हिंदी अवकाश गृहकार्य -

1- प्रतिदिन एक पेज सुलेख कीजिये और पढ़िए 2- रचनात्मक लेखन

" यदि में ."

यदि में पक्षी होता, यदि में जादूगर होता ,यदि मेरे पास टाइम मशीन होती , यदि में शिक्षक होता। हर विषय पर 8 – 10 पंकितिया लिखे और सुन्दर रगों द्वारा हर विषय का चित्र बनाये !

